

Harmony Casegoods Furniture Spec Guide





TABLE OF CONTENTS

SECTION	PAGE
MATERIALS AND FABRICATION METHODS	1
PRODUCTS	
PRECONFIGURED WORKSTATIONS	2 – 12
INDIVIDUAL ITEMS AND ACCESSORIES	
DESKS	13 – 15
L-UNIT EXTENSIONS AND BRIDGES	
CORNER UNITS AND CONFERENCE ENDS	17 – 18
STATIONARY PEDESTALS	18
CREDENZA BASE UNITS	19 – 21
FREESTANDING BOOKCASES	21
CREDENZA UPPER STORAGE UNITS	22 – 26
TRANSACTION COUNTERS AND FREESTANDING FILES	27
FREESTANDING FILES	27
TOWER CABINETS	28 – 30
FILING AND STORAGE	31 – 32
CONFERENCE AND BREAKROOM	32
MOBILE COMPUTER STANDS	33
CONFERENCE TABLES AND OCCASIONAL TABLES	34
ACCESSORIES AND PAPER MANAGEMENT	35 – 37

Harmony is a comprehensive line of transitional furniture for a wide range of Federal office environments.

The line includes credenzas, desks, work surfaces, transaction components and more. A variety of upper storage units that double as privacy screening can create individual work spaces within open office areas. Storage options include filing cabinets, wardrobes and bookcases. Computer support furniture and conference tables round out the Harmony line to meet the varying needs of today's workplace.



MATERIALS AND FABRICATION METHODS

CONSTRUCTION METHODS

Harmony's European 32mm fabrication system assures precision construction and assembly. Additional holes are drilled for field adjustment of shelf locations.

MATERIALS

Substrate Wood core construction, (1 1/8" work surfaces, 3/4" panels).

Laminate The high-pressure plastic laminate has a matte finish (0.050" work surfaces,

0.028" vertical panels).

Edge Banding The 3mm PVC band has a ribbed edge profile.

Drawers Drawer box sides are 1/2" birch plywood with 1/4" birch plywood bottoms, finished with clear

satin lacquer.

DETAILS

Drawer Slides Slides are 150-pound rated, ball-bearing, black epoxy powder coated slides with full extension.

Lighting Optional LED task lighting is available – see Accessories.

Paper Management Horizontal work bars with individual letter trays, slanted storage, and binder bins are available

as options.

File drawers feature adaptable rails for letter and legal filing. Desk and credenza file drawers

provide 24" and 16" file depths. Lateral file drawers allow 16" per row of front-to-back filing and

29" for side-to-side filing.

Locks All file drawers have locking mechanisms.

Wire Management Grommets are installed for convenient wire routing on desks and credenzas.

SPECIFICATIONS

Testing Assembled furniture products meet or exceed ANSI/BIFMA standards X5.5 and X5.6.

Surface Laminates meet NEMA GP50 standards.



TO ORDER:

Select the product number and add laminate code.

Harmony product numbers are comprised of alpha and numeric characters. This number indicates product line, size, product options and laminate selection.

min		

C = Cherry F = Fog G = Maple

M = Mahogany O = OakP = Pearwood

ITEM	DESCRIPTION W	VIDTH	DEPTH	HEIGHT	PRODUCT NUMBER	SHIP WT
1000 SERIES						
	Complete Configuration				HE1100_	711 lbs
	Configuration Consists of	:				
	Double Pedestal Desk	60"	30"	29 1/2"	H6030DKPF2F_	376 lbs
	Shell Credenza Mobile Pedestal	60 1/4" 15 "	24" 21 1/2"	29 1/2" 24 1/2"	H6024CRSH_ H1624MPPBFB	195 lbs 70 lbs
	Mobile Pedestal	15 "	21 1/2"	24 1/2"	H1624MPPBFB	70 lbs
	os.io i cuccia.					7 0 1.00
	Complete Configuration				HE1200_	983 lbs
	Configuration Consists of	:				
a	Double Pedestal Desk	60"	30"	29 1/2"	H6030DKPF2F_	376 lbs
	Shell Credenza	60 1/4"	24"	29 1/2"	H6024CRSH_	195 lbs
	Upper Closed Shelf Mobile Pedestal	60 1/4" 15"	15 1/4" 21 1/2"	39 1/2" 24 1/2"	H6015USCSFB_ PEDMPPBF2446	276 lbs 70 lbs
	Mobile Pedestal	15"	21 1/2"	24 1/2"	PEDMPPBF2446	70 lbs
	ividence i edebtai	10	21 1/2	21 1/2	1 251411 1 51 2 1 10	70100
	Complete Configuration				HE1300_	1,428 lbs
	Configuration Consists of			00 1/0"		
(Double Pedestal Bowtop Desk Shell Credenza		36 1/4" 24"	29 1/2"	H7236DKPF2F_	445 lbs
	Upper Closed Shelf	60 1/4" 60 1/4"	2 4 15 1/4"	29 1/2" 39 1/2"	H6024CRSH_ H6015USCSFB_	195 lbs 276 lbs
	Single Tower Cabinet	17"	24"	68 1/2"	H1724TCSD_	256 lbs
	Single Tower Cabinet	17"	24"	68 1/2"	H1724TCSD_	256 lbs
	Complete Configuration				HE1400_	1,752 lbs
	Configuration Consists of					1,1 0 = 110
	Double Pedestal Bowtop Desk		36 1/4"	29 1/2"	H7236DKPF2F_	445 lbs
	Shell Credenza	60 1/4"	24"	29 1/2"	H6024CRSH_	195 lbs
	Upper Closed Shelf	60 1/4"	15 1/4"	39"	H6015USCSFB_	276 lbs
	Lateral File	33 1/4"	24"	29 1/2"	H3324LF2L_	175 lbs
	Lateral File	33 1/4"	24"	29 1/2"	H3324LF2L_	175 lbs 173 lbs
	Upper Storage Upper Storage	33 1/4" 33 1/4"	18 1/4" 18 1/4"	39 1/4" 39 1/4"	H3318USOS_ H3318USOS_	173 lbs
	Mobile Pedestal	15 "	21 1/2"	24 1/2"	PEDMPPBF2446	70 lbs
	Mobile Pedestal	15 "	21 1/2"	24 1/2"	PEDMPPBF2446	70 lbs
	Complete Configuration				HE1500_	2,126 lbs
						_,1_0 100
	Configuration Consists of Double Pedestal Bowtop Desk		36 1/4"	29 1/2"	H7236DKPF2F	445 lbs
	Shell Credenza	66 1/4"	24"	29 1/2"	H6624CRSH_	211 lbs
*	Upper Closed Shelf	66 1/4"	15 1/4"	39 1/2"	H6615USCSFB_	298 lbs
	Double Tower Cab	33 1/4"	27"	68 1/2"	H3327TCSDSD_	516 lbs
	Double Tower Cab	33 1/4"	27"	68 1/2"	H3327TCSDSD_	516 lbs
	Mobile Pedestal	15"	21 1/2"	24 1/2"	PEDMPPBF2446	70 lbs
	Mobile Pedestal	15"	21 1/2"	24 1/2"	PEDMPPBF2446	70 lbs



TO ORDER:

Select the product number and add laminate code.

For example: H6030DKPF2FO

Product # H6030DKPF2F Laminate Code - O = Oak

Harmony product numbers are comprised of alpha and numeric characters.

This number indicates product line size product ontions and laminate selection.

Laminate Code:

M = Mahogany O = Oak P = Pearwood

C = Cherry F = Fog

G = Maple

	This number indicates product line, size, product options and laminate selection.							
ITEM	DESCRIPTION V	VIDTH	DEPTH	HEIGHT	PRODUCT NUMBER	SHIP WT		
2000 SERIES								
	Complete Configuration				HE2100L_	642 lbs		
	Configuration Consists of					012 100		
	"L" Unit Extension	48"	24"	29 1/2"	H4824EX29LH_	145 lbs		
	Corner Unit	42"	42"	29 1/2"	H2424CU_	252 lbs		
, p	Lateral File	33 1/4"	24"	29 1/2"	H3324LF2L_	175 lbs		
	Mobile Pedestal	15"	21 1/2"	24 1/2"	PEDMPPBF2446	70 lbs		
_	Complete Configuration				HE2100R_	642 lbs		
1	-				TIEZ TOOTI_	042 103		
	Configuration Consists of "L" Unit Extension	: 48"	24"	29 1/2"	H4824EX29RH_	145 lbs		
	Corner Unit	42"	42"	29 1/2"	H2424CU_	252 lbs		
10-30	Lateral File	33 1/4"	24"	29 1/2"	H3324LF2L_	175 lbs		
	Mobile Pedestal	15"	21 1/2"	24 1/2"	PEDMPPBF2446	70 lbs		
	Complete Configuration				HE2200L_	792 lbs		
	Configuration Consists of	:						
	"L" Unit Extension	48"	24"	29 1/2"	H4824EX29LH_	145 lbs		
	Upper Open Shelf	48"	15 1/4"	39 1/2"	H4815USOSFB_	150 lbs		
	Corner Unit	42"	42"	29 1/2"	H2424CU_	252 lbs		
	Lateral File	33 1/4"	24"	29 1/2"	H3324LF2L_	175 lbs		
~	Mobile Pedestal	15"	21 1/2"	24 1/2"	PEDMPPBF2446	70 lbs		
	Complete Configuration				HE2200R_	792 lbs		
	Configuration Consists of				_			
	"L" Unit Extension	48"	24"	29 1/2"	H4824EX29RH_	145 lbs		
7=-=	Upper Open Shelf	48"	15 1/4"	39 1/2"	H4815USOSFB_	150 lbs		
	Corner Unit	42"	42"	29 1/2"	H2424CU_	252 lbs		
	Lateral File	33 1/4"	24"	29 1/2"	H3324LF2L_	175 lbs		
هـــه	Mobile Pedestal	15"	21 1/2"	24 1/2"	PEDMPPBF2446	70 lbs		
	Complete Configuration				HE2300L	1,019 lbs		
	-				11220002_	1,013 103		
	Configuration Consists of "L" Unit Extension	48"	24"	29 1/2"	H4824EX29LH	145 lbs		
	Upper Open Shelf	48"	15 1/4"	39 1/2"	H4815USOSFB_	150 lbs		
	Corner Unit	42"	42"	29 1/2"	H2424CU_	252 lbs		
	Upper Corner Unit	42"	42"	39 1/2"	H4141USCU_	227 lbs		
	Lateral File	33 1/4"	24"	29 1/2"	H3324LF2L_	175 lbs		
	Mobile Pedestal	15"	21 1/2"	24 1/2"	PEDMPPBF2446	70 lbs		
	Complete Configuration				HE2300R_	1,019 lbs		
	Configuration Consists of				3 	, -		
	"L" Unit Extension	48"	24"	29 1/2"	H4824EX29RH	145 lbs		
	Upper Open Shelf	48"	15 1/4"	39 1/2"	H4815USOSFB_	150 lbs		
	Corner Unit	42"	42"	29 1/2"	H2424CU_	252 lbs		
	Upper Corner Unit	42"	42"	39 1/2"	H4141USCU_	227 lbs		
	Lateral File	33 1/4"	24"	29 1/2"	H3324LF2L_	175 lbs		
	Mobile Pedestal	15"	21 1/2"	24 1/2"	PEDMPPBF2446	70 lbs		



TO ORDER:

Select the product number and add laminate code.

Harmony product numbers are comprised of alpha and numeric characters. This number indicates product line, size, product options and laminate selection.

min		

C = Cherry F = Fog G = Maple

M = Mahogany

O = OakP = Pearwood

ITEM	DESCRIPTION	WIDTH	DEPTH	HEIGHT	PRODUCT NUMBER	SHIP WT
2000 SERIES, cont'd.						
	Complete Configuration	1			HE2400L_	1,138 lbs
	Configuration Consists	of: 48"	24"	29 1/2"	LIAROAE VOOLLI	145 lbs
	"L" Unit Extension Upper Open Shelf	46 48"	2 4 15 1/4"	39 1/2"	H4824EX29LH_ H4815USOSFB_	150 lbs
	Corner Unit	42"	42"	29 1/2"	H2424CU	252 lbs
	Upper Corner Unit	42"	42"	39 1/2"	H4141USCU_	227 lbs
	Lateral File	33 1/4"	24"	29 1/2"	H3324LF2L_	175 lbs
	Upper Open Shelf	33"	15 1/4"	39 1/2"	H3315USOSFB_	119 lbs
	Mobile Pedestal	15"	21 1/2"	24 1/2"	PEDMPPBF2446	70 lbs
	Complete Configuration	1			HE2400R_	1,138 lbs
	Configuration Consists	of:				
	"L" Unit Extension	48"	24"	29 1/2"	H4824EX29RH_	145 lbs
	Upper Open Shelf	48"	15 1/4"	39 1/2"	H4815USOSFB_	150 lbs
	Corner Unit	42"	42"	29 1/2"	H2424CU_	252 lbs
	Upper Corner Unit	42"	42"	39 1/2"	H4141USCU_	227 lbs
	Lateral File Upper Open Shelf	33 1/4" 33"	24" 15 1/4"	29 1/2" 39 1/2"	H3324LF2L_ H3315USOSFB_	175 lbs 119 lbs
	Mobile Pedestal	15"	21 1/2"	24 1/2"	PEDMPPBF2446	70 lbs
			_,			
	Complete Configuration	1			HE2500L_	1,448 lbs
	Configuration Consists	of:				
	Single Pedestal Desk	72"	30"	29 1/2"	H7230DKLPPF_	342 lbs
	"U" Unit Bridge	48"	24"	29 1/2"	H4824BR29_	125 lbs
	Upper Open Shelf Corner Unit	48" 42"	15 1/4" 42"	39 1/2" 29 1/2"	H4815USOSFB_ H2424CU	150 lbs 252 lbs
	Upper Corner Unit	42"	42"	39 1/2"	H4141USCU	232 lbs 227 lbs
	Lateral File	33 1/4"	24"	29 1/2"	H3324LF2L_	175 lbs
	Upper Closed Shelf	33 1/4"	15 1/4"	39 1/2"	H3315USCSFB_	177 lbs
	Olete Ofiti				UEOGOOD	4 440 lb
	Complete Configuration				HE2500R_	1,448 lbs
	Configuration Consists		00"	00 4 (01)	LIZONOPICEDE	0.46."
	Single Pedestal Desk "U" Unit Bridge	72" 48"	30" 24"	29 1/2" 29 1/2"	H7230DKRPPF_	342 lbs 125 lbs
	Upper Open Shelf	48" 48"	24" 15 1/4"	39 1/2"	H4824BR29_ H4815USOSFB_	125 lbs 150 lbs
	Corner Unit	42"	42"	29 1/2"	H2424CU	252 lbs
	Upper Corner Unit	42"	42"	39 1/2"	H4141USCU_	227 lbs
4	Lateral File	33 1/4"	24"	29 1/2"	H3324LF2L_	175 lbs
	Upper Closed Shelf	33 1/4"	15 1/4"	39 1/2"	H3315USCSFB_	177 lbs



TO ORDER:

Select the product number and add laminate code.

For example: H6030DKPF2FO
Product # H6030DKPF2F Laminate Code - O = Oak

Harmony product numbers are comprised of alpha and numeric characters. This number indicates product line, size, product options and laminate selection.

Laminate Code: C = Cherry F = Fog

G = Maple

M = Mahogany O = Oak

ITEM	DESCRIPTION	WIDTH	DEPTH	HEIGHT	PRODUCT NUMBER	SHIP WT
3000 SERIES						
	Complete Configuration				HE3100R	763 lbs
	Complete Configuration				HESTOUN_	703 105
	Configuration Consists Single Pedestal Desk	or: 72"	30"	29 1/2"	H7230DKLPPF_	342 lbs
	"U" Unit Bridge	48"	24"	29 1/2"	H4824BR29_	125 lbs
	Shell Credenza	66 1/4"	24"	29 1/2"	H6624CRSH_	211 lbs
	Mobile Pedestal	15"	21 1/2"	27 1/4"	PEDMPPBF2446	85 lbs
	Complete Configuration	1			HE3100L_	763 lbs
	Configuration Consists					
	Single Pedestal Desk	72"	30"	29 1/2"	H7230DKRPPF_	342 lbs
	"U" Unit Bridge	48"	24"	29 1/2"	H4824BR29_	125 lbs
	Shell Credenza Mobile Pedestal	66 1/4" 15"	24" 21 1/2"	29 1/2" 27 1/4"	H6624CRSH_ PEDMPPBF2446	211 lbs 85 lbs
	Mobile Fedesial	15	21 1/2	27 174	FEDIMFFDI 2440	00 105
	Complete Configuration				HE2200D	011 lba
	Complete Configuration				HE3200R_	911 lbs
	Configuration Consists		201	00 1/01	LIZO20DIZI DDE	040 lbs
<u></u>	Single Pedestal Desk "U" Unit Bridge	72" 48"	30" 24"	29 1/2" 29 1/2"	H7230DKLPPF_ H4824BR29	342 lbs 125 lbs
	Shell Credenza	66 1/4"	24"	29 1/2"	H6624CRSH	211 lbs
	Upper Open Shelf	66"	15 1/4"	39 1/2"	H6615USOSFB_	188 lbs
	Mobile Pedestal	15"	21 1/2"	27 1/4"	PEDMPPBF2446	85 lbs
	Complete Configuration	1			HE3200L_	911 lbs
	Configuration Consists	of:				
	Single Pedestal Desk	72"	30"	29 1/2"	H7230DKRPPF_	342 lbs
	"U" Unit Bridge	48"	24"	29 1/2"	H4824BR29_	125 lbs
	Shell Credenza	66 1/4"	24"	29 1/2"	H6624CRSH_	211 lbs
	Upper Open Shelf	66"	15 1/4"	39 1/2"	H6615USOSFB_	188 lbs
	Mobile Pedestal	15"	21 1/2"	27 1/4"	PEDMPPBF2446	85 lbs
	Complete Configuration	,			HE3300R	1,214 lbs
	Configuration Consists					.,
	Single Pedestal Desk	72"	30"	29 1/2"	H7230DKLPPF	342 lbs
	"U" Unit Bridge	48"	24"	29 1/2"	H4824BR29_	125 lbs
	Shell Credenza	66 1/4"	24"	29 1/2"	H6624CRSH_	211 lbs
	Upper Open Shelf	66"	15 1/4"	39 1/2"	H6615USOSFB_	188 lbs
	Lateral File	33 1/4"	24"	29 1/2"	H3324LF2L_	175 lbs
	Upper Storage	33 1/4"	18 1/4"	39 1/4"	H3318USOS_	173 lbs
	0				LIEGOS:	4 04 4 "
	Complete Configuration				HE3300L_	1,214 lbs
	Configuration Consists		00"	00 1/0"	LIZOGODIADDE	0.40 !!
	Single Pedestal Desk "U" Unit Bridge	72" 48"	30" 24"	29 1/2" 29 1/2"	H7230DKRPPF_ H4824BR29	342 lbs 125 lbs
	Shell Credenza	46 66 1/4"	24"	29 1/2"	H6624CRSH_	211 lbs
	Upper Open Shelf	66"	15 1/4"	39 1/2"	H6615USOSFB_	188 lbs
	Lateral File	33 1/4"	24"	29 1/2"	H3324LF2L_	175 lbs
	Upper Storage	33 1/4"	18 1/4"	39 1/4"	H3318USOS_	173 lbs



TO ORDER:

Select the product number and add laminate code.

For example: H6030DKPF2FO
Product # H6030DKPF2F Laminate Code - O = Oak

Harmony product numbers are comprised of alpha and numeric characters. This number indicates product line, size, product options and laminate selection.

Laminate Code:

C = Cherry F = Fog G = Maple

M = Mahogany O = OakP = Pearwood

ITEM	DESCRIPTION	WIDTH	DEPTH	HEIGHT	PRODUCT NUMBER	SHIP WT
3000 SERIES, cont'd.						
3000 SERIES, CONT a.						
	Complete Configuration	ı			HE3400R_	1,324 lbs
	Configuration Consists	of:				
	Single Pedestal Desk	72"	30"	29 1/2"	H7230DKLPPF_	342 lbs
	"U" Unit Bridge	48"	24"	29 1/2"	H4824BR29_	125 lbs
	Shell Credenza	66 1/4"	24"	29 1/2"	H6624CRSH_	211 lbs
	Upper Closed Shelf Lateral File	66 1/4"	15 1/4" 24"	39 1/2" 29 1/2"	H6615USCSFB_	298 lbs 175 lbs
	Upper Storage	33 1/4" 33 1/4"	2 4 18 1/4"	29 1/2 39 1/2"	H3324LF2L_ H3318USOS	175 lbs
	Opper Storage	33 1/4	10 1/4	39 1/2	П331603ОЗ_	173 105
	Complete Configuration	1			HE3400L_	1,324 lbs
	Configuration Consists	of:				
	Single Pedestal Desk	72"	30"	29 1/2"	H7230DKRPPF_	342 lbs
	"U" Unit Bridge	48"	24"	29 1/2"	H4824BR29_	125 lbs
	Shell Credenza	66 1/4"	24"	29 1/2"	H6624CRSH_	211 lbs
	Upper Closed Shelf	66 1/4"	15 1/4"	39 1/2"	H6615USCSFB_	298 lbs
	Lateral File	33 1/4"	24"	29 1/2"	H3324LF2L_	175 lbs
	Upper Storage	33 1/4"	18 1/4"	39 1/2"	H3318USOS_	173 lbs
	Complete Configuration	ı			HE3500R_	1,486 lbs
	Configuration Consists	of:				
	Single Pedestal Desk	72"	30"	29 1/2"	H7230DKLPPF_	342 lbs
	Transaction Counter	60"	18"	15"`	H6018TADT_	162 lbs
	"U" Unit Bridge	48"	24"	29 1/2"	H4824BR29_	125 lbs
Œ	Shell Credenza Upper Closed Shelf	66 1/4" 66 1/4"	24" 15 1/4"	29 1/2" 39 1/2"	H6624CRSH_	211 lbs 298 lbs
	Lateral File	33 1/4"	15 1/4 24"	39 1/2 29 1/2"	H6615USCSFB_ H3324LF2L	298 lbs 175 lbs
	Upper Storage	33 1/4"	18 1/4"	39 1/2"	H3318USOS_	173 lbs
	Opper Glorage					
		00	.0	33 172		
_	Complete Configuration			33 1/2		1 /96 lba
	Complete Configuration	1		09 112	HE3500L_	1,486 lbs
	Configuration Consists	ı of:			HE3500L_	·
	Configuration Consists Single Pedestal Desk	of: 72"	30"	29 1/2"	HE3500L_ H7230DKRPPF_	342 lbs
	Configuration Consists Single Pedestal Desk Transaction Counter	of: 72" 60"	30" 18"	29 1/2" 15"`	HE3500L_ H7230DKRPPF_ H6018TADT_	342 lbs 162 lbs
	Configuration Consists Single Pedestal Desk Transaction Counter "U" Unit Bridge	of: 72" 60" 48"	30" 18" 24"	29 1/2" 15"` 29 1/2"	HE3500L_ H7230DKRPPF_ H6018TADT_ H4824BR29_	342 lbs 162 lbs 125 lbs
	Configuration Consists Single Pedestal Desk Transaction Counter "U" Unit Bridge Shell Credenza	of: 72" 60" 48" 66 1/4"	30" 18" 24" 24"	29 1/2" 15"` 29 1/2" 29 1/2"	HE3500L_ H7230DKRPPF_ H6018TADT_ H4824BR29_ H6624CRSH_	342 lbs 162 lbs 125 lbs 211 lbs
	Configuration Consists Single Pedestal Desk Transaction Counter "U" Unit Bridge Shell Credenza Upper Closed Shelf	of: 72" 60" 48" 66 1/4" 66 1/4"	30" 18" 24" 24" 15 1/4"	29 1/2" 15"` 29 1/2" 29 1/2" 39 1/2"	HE3500L_ H7230DKRPPF_ H6018TADT_ H4824BR29_ H6624CRSH_ H6615USCSFB_	342 lbs 162 lbs 125 lbs 211 lbs 298 lbs
	Configuration Consists Single Pedestal Desk Transaction Counter "U" Unit Bridge Shell Credenza Upper Closed Shelf Lateral File	of: 72" 60" 48" 66 1/4" 66 1/4" 33 1/4"	30" 18" 24" 24" 15 1/4" 24"	29 1/2" 15"` 29 1/2" 29 1/2" 39 1/2" 29 1/2"	HE3500L_ H7230DKRPPF_ H6018TADT_ H4824BR29_ H6624CRSH_ H6615USCSFB_ H3324LF2L_	342 lbs 162 lbs 125 lbs 211 lbs 298 lbs 175 lbs
	Configuration Consists Single Pedestal Desk Transaction Counter "U" Unit Bridge Shell Credenza Upper Closed Shelf	of: 72" 60" 48" 66 1/4" 66 1/4"	30" 18" 24" 24" 15 1/4"	29 1/2" 15"` 29 1/2" 29 1/2" 39 1/2"	HE3500L_ H7230DKRPPF_ H6018TADT_ H4824BR29_ H6624CRSH_ H6615USCSFB_	342 lbs 162 lbs 125 lbs 211 lbs 298 lbs



TO ORDER:

Select the product number and add laminate code.

For example: H6030DKPF2FO
Product # H6030DKPF2F Laminate Code - O = Oak

Harmony product numbers are comprised of alpha and numeric characters.

Laminate Code: C = Cherry F = Fog

G = Maple

M = Mahogany O = Oak

	This number indicates product line, size, product options and laminate selection.						
ITEM	DESCRIPTION	WIDTH	DEPTH	HEIGHT	PRODUCT NUMBER	SHIP WT	
4000 SERIES							
	Complete Configuration Configuration Consists Shell Credenza		24"	29 1/2"	HE4100R_ H7224CRSH	662 lbs 227 lbs	
	"L" Unit Extension Conference End Mobile Pedestal	66" 48" 15"	24" 30" 21 1/2"	29 1/2" 29 1/2" 27 1/4"	H6624EX29LH_ H4830CEBC_ PEDMPPBF2446	192 lbs 158 lbs 85 lbs	
	Complete Configuration				HE4100L_	662 lbs	
	Configuration Consists Shell Credenza "L" Unit Extension Conference End Mobile Pedestal	of: 72 1/4" 66" 48" 15"	24" 24" 30" 21 1/2"	29 1/2" 29 1/2" 29 1/2" 27 1/4"	H7224CRSH_ H6624EX29RH_ H4830CEBC_ PEDMPPBF2446	227 lbs 192 lbs 158 lbs 85 lbs	
	Complete Configuration				HE4200_	790 lbs	
	Configuration Consists Shell Credenza Upper Closed Shelf Conference End Mobile Pedestal	of: 72 1/4" 72 1/4" 48" 15"	24" 15 1/4" 30" 21 1/2"	29 1/2" 39 1/2" 29 1/2" 27 1/4"	H7224CRSH_ H7215USCSFB_ H4830CEBC_ PEDMPPBF2446	227 lbs 320 lbs 158 lbs 85 lbs	
	Complete Configuration				HE4300_	1,439 lbs	
	Configuration Consists Shell Credenza Upper Closed Shelf Conference End Shell Credenza Upper Closed Shelf Mobile Pedestal Mobile Pedestal	72 1/4" 72 1/4" 48" 72 1/4" 72 1/4" 72 1/4" 15"	24" 15 1/4" 30" 24" 15 1/4" 21 1/2" 21 1/2"	29 1/2" 39 1/2" 29 1/2" 29 1/2" 39 1/2" 37 1/4" 27 1/4"	H7224CRSH_ H7215USCSFB_ H4830CEBC_ H7224CRSH_ H7215USCSFB_ PEDMPPBF2446 PEDMPPBF2446	227 lbs 320 lbs 158 lbs 227 lbs 320 lbs 85 lbs 85 lbs	



TO ORDER:

Select the product number and add laminate code.

Harmony product numbers are comprised of alpha and numeric characters. This number indicates product line, size, product options and laminate selection.

Lan		

C = Cherry F = Fog M = Mahogany O = OakG = Maple P = Pearwood

ITEM	DESCRIPTION	WIDTH	DEPTH	HEIGHT	PRODUCT NUMBER	SHIP WT
4000 SERIES, cont'd.						
	Complete Configuration Configuration Consists Shell Credenza		24"	29 1/2"	HE4400R_	604 lbs 227 lbs
	"L" Unit Extension Conference End	66" 60"	24" 30"	29 1/2" 29 1/2" 29 1/2"	H7224CRSH_ H6624EX29LH_ H6030CEBC_	192 lbs 185 lbs
	Complete Configuration				HE4400L_	604 lbs
	Configuration Consists of Shell Credenza "L" Unit Extension Conference End	of: 72 1/4" 66" 60"	24" 24" 30"	29 1/2" 29 1/2" 29 1/2"	H7224CRSH_ H6624EX29RH_ H6030CEBC_	227 lbs 192 lbs 185 lbs
	Complete Configuration Configuration Consists				HE4500R_	924 lbs
	Shell Credenza Upper Closed Shelf	72 1/4" 72 1/4"	24" 15 1/4"	29 1/2" 39 1/2"	H7224CRSH_ H7215USCSFB_	227 lbs 320 lbs
	"L" Unit Extension Conference End	66" 60"	24" 30"	29 1/2" 29 1/2"	H6624EX29LH_ H6030CEBC_	192 lbs 185 lbs
	Complete Configuration				HE4500L_	924 lbs
	Shell Credenza Upper Closed Shelf "L" Unit Extension Conference End	72 1/4" 72 1/4" 66" 60"	24" 15 1/4" 24" 30"	29 1/2" 39 1/2" 29 1/2" 29 1/2"	H7224CRSH_ H7215USCSFB_ H6624EX29RH_ H6030CEBC_	227 lbs 320 lbs 192 lbs 185 lbs



TO ORDER:

Select the product number and add laminate code.

For example: H6030DKPF2FO Product # H6030DKPF2F La

Laminate Code - O = Oak

Harmony product numbers are comprised of alpha and numeric characters. This number indicates product line, size, product options and laminate selection.

Laminate Code: C = Cherry F = Fog

G = Maple

M = Mahogany O = Oak

		,, .				
ITEM	DESCRIPTION V	VIDTH	DEPTH	HEIGHT	PRODUCT NUMBER	SHIP WT
5000 SERIES						
3000 OLITICO						
	Complete Configuration				HE5100R_	377 lbs
	Configuration Consists of	f:				
	"L" Unit Extension	48"	24"	29 1/2"	H4824EX29RH_	145 lbs
	Freestand Conf. End	72"	30"	29 1/2"	H7230CEFS_	269 lbs
ac						
	Complete Configuration				HE5100L_	377 lbs
	Configuration Consists of	f:				
	"L" Unit Extension	48"	24"	29 1/2"	H4824EX29LH_	145 lbs
	Freestand Conf. End	72"	30"	29 1/2"	H7230CEFS_	269 lbs
	Complete Configuration				HE5200R_	711 lbs
	Complete Configuration				TIE3200H_	711105
	Configuration Consists of Shell Desk	r: 72"	30"	29 1/2"	H7230DKSH_	269 lbs
	"U" Unit Bridge	48"	24"	29 1/2"	H4824BR29_	125 lbs
	Freestand Conf. End	72"	30"	29 1/2"	H7230CEFS_	269 lbs
	Mobile Pedestal	15"	21 1/2"	27 1/4"	PEDMPPBF2446	85 lbs
	Complete Configuration				HE5200L_	711 lbs
	Configuration Consists of	f:				
	Shell Desk	72"	30"	29 1/2"	H7230DKSH_	269 lbs
	"U" Unit Bridge	48"	24"	29 1/2"	H4824BR29_	125 lbs
3	Freestand Conf. End	72"	30"	29 1/2"	H7230CEFS_	269 lbs
	Mobile Pedestal	15"	21 1/2"	27 1/4"	PEDMPPBF2446	85 lbs
	Complete Configuration				HE5300R_	1031 lbs
	Configuration Consists of		0.011	00 1/01	LIEGGE DI (OLI	
	Shell Desk	72" 72 1/4"	30" 15 1/4"	29 1/2"	H7230DKSH_ H7215USCSFB	269 lbs
	Upper Closed Shelf "U" Unit Bridge	72 174 48"	15 1/4 24"	39 1/2" 29 1/2"	H4824BR29_	320 lbs 125 lbs
	Freestand Conf. End	72"	30"	29 1/2"	H7230CEFS	269 lbs
	Mobile Pedestal	15"	21 1/2"	27 1/4"	PEDMPPBF2446	85 lbs
	Complete Configuration				HE5300L_	1031 lbs
	Configuration Consists of	f:				
	Shell Desk	72"	30"	29 1/2"	H7230DKSH_	269 lbs
	Upper Closed Shelf	72 1/4"	15 1/4"	39 1/2"	H7215USCSFB_	320 lbs
	"U" Unit Bridge Freestand Conf. End	48"	24"	29 1/2"	H4824BR29_	125 lbs 269 lbs
had-	Mobile Pedestal	72" 15"	30" 21 1/2"	29 1/2" 27 1/4"	H7230CEFS_ PEDMPPBF2446	269 lbs 85 lbs
					. 25 5. 2 . 10	00.00



TO ORDER:

Select the product number and add laminate code.

For example: H6030DKPF2FG
Product # H6030DKPF2F Laminate Code - G = Maple

Harmony product numbers are comprised of alpha and numeric characters. This number indicates product line, size, product options and laminate selection.

Laminate Code:

C = Cherry F = Fog M = Mahogany O = OakG = Maple P = Pearwood

ITEM	DESCRIPTION	WIDTH	DEPTH	HEIGHT	PRODUCT NUMBER	SHIP WT
5000 SERIES, cont'd.						
	Complete Configuration Configuration Consists				HE5400R_	1,259 lbs
	Shell Credenza Upper Open Shelf "U" Unit Bridge Freestand Conf. End Double Tower Cabinet	60 1/4" 60" 48" 72" 33 1/4"	24" 15 1/4" 24" 30" 27"	29 1/2" 39 1/2" 29 1/2" 29 1/2" 68 1/2"	H6024CRSH_ H6015USOSFB_ H4824BR29_ H7230CEFS_ H3327TC2FSD_	195 lbs 176 lbs 125 lbs 269 lbs 531 lbs
	Complete Configuration				HE5400L_	1,259 lbs
	Configuration Consists Shell Credenza Upper Open Shelf "U" Unit Bridge Freestand Conf. End Double Tower Cabinet	of: 60 1/4" 60" 48" 72" 33 1/4"	24" 15 1/4" 24" 30" 27"	29 1/2" 39 1/2" 29 1/2" 29 1/2" 68 1/2"	H6024CRSH_ H6015USOSFB_ H4824BR29_ H7230CEFS_ H3327TCSD2F_	195 lbs 176 lbs 125 lbs 269 lbs 531 lbs
_	Complete Configuration				HE5500R_	1,359 lbs
	Configuration Consists Shell Credenza Upper Closed Shelf "U" Unit Bridge Freestand Conf. End Double Tower Cabinet	of: 60 1/4" 60 1/4" 48" 72" 33 1/4"	24" 15 1/4" 24" 30" 27"	29 1/2" 39 1/2" 29 1/2" 29 1/2" 68 1/2"	H6024CRSH_ H6015USCSFB_ H4824BR29_ H7230CEFS_ H3327TC2FSD_	195 lbs 276 lbs 125 lbs 269 lbs 531 lbs
	Complete Configuration Configuration Consists Shell Credenza Upper Closed Shelf "U" Unit Bridge Freestand Conf. End Double Tower Cabinet		24" 15 1/4" 24" 30" 27"	29 1/2" 39 1/2" 29 1/2" 29 1/2" 68 1/2"	HE5500L_ H6024CRSH_ H6015USCSFB_ H4824BR29_ H7230CEFS_ H3327TCSD2F_	1,359 lbs 195 lbs 276 lbs 125 lbs 269 lbs 531 lbs
\$983	Bouble Tower Gabinet	55 1/4	<i>L</i> 1	JU 1/2	11002/100021_	JU1 103



TO ORDER:

Select the product number and add laminate code.

For example: H6030DKPF2FG Product # H6030DKPF2F La

Laminate Code - G = Maple

Harmony product numbers are comprised of alpha and numeric characters. This number indicates product line, size, product options and laminate selection.

Laminate Code: C = Cherry F = Fog

G = Maple

M = Mahogany O = Oak

ITEM	DESCRIPTION	WIDTH	DEPTH	HEIGHT	PRODUCT NUMBER	SHIP WT
6000 SERIES						
0000 0211120						
_	Complete Configuration				HE6100R_	441 lbs
	Configuration Consists of	f:				
	Shell Credenza	66 1/4"	24"	29 1/2"	H6624CRSH_	211 lbs
	"L" Unit Extension Mobile Pedestal	48" 15"	24" 21 1/2"	29 1/2" 27 1/4"	H4824EX29RH_ PEDMPPBF2446	145 lbs 85 lbs
	Mobile i edesiai	13	21 1/2	27 174	I LDIVII I DI 2440	601 60
	Complete Configuration				HE6100L_	441 lbs
	Configuration Consists of	f:				
	Shell Credenza	66 1/4"	24"	29 1/2"	H6624CRSH_	211 lbs
	"L" Unit Extension	48"	24"	29 1/2"	H4824EX29LH_	145 lbs
•	Mobile Pedestal	15"	21 1/2"	27 1/4"	PEDMPPBF2446	85 lbs
	Complete Configuration				HE6200R_	629 lbs
	Configuration Consists of	f:				
	Shell Credenza	66 1/4"	24"	29 1/2"	H6624CRSH_	211 lbs
œ	Upper Open Shelf	66 1/4"	15 1/4"	39 1/2"	H6615USOSFB_	188 lbs
	"L" Unit Extension	48"	24"	29 1/2"	H4824EX29RH_	145 lbs
	Mobile Pedestal	15"	21 1/2"	27 1/4"	PEDMPPBF2446	85 lbs
	Complete Configuration				HE6200L_	629 lbs
	Configuration Consists of	f:				
	Shell Credenza	66 1/4"	24"	29 1/2"	H6624CRSH_	211 lbs
	Upper Open Shelf	66 1/4"	15 1/4"	39 1/2"	H6615USOSFB_	188 lbs
•	"L" Unit Extension	48"	24"	29 1/2"	H4824EX29LH_	145 lbs
	Mobile Pedestal	15"	21 1/2"	27 1/4"	PEDMPPBF2446	85 lbs
	Complete Configuration				HE6300R_	739 lbs
	Configuration Consists of	f:				
	Shell Credenza	66 1/4"	24"	29 1/2"	H6624CRSH_	211 lbs
	Upper Closed Shelf	66 1/4"	15 1/4"	39 1/2"	H6615USCSFB_	298 lbs
a	"L" Unit Extension Mobile Pedestal	48" 15"	24" 21 1/2"	29 1/2" 27 1/4"	H4824EX29RH_ PEDMPPBF2446	145 lbs 85 lbs
	Wobile Fedesial	15	21 1/2	27 1/4	FEDIVIFFBF2440	00 108
	Complete Configuration				HE6300L_	739 lbs
	Configuration Consists of	f:				
	Shell Credenza	66 1/4"	24"	29 1/2"	H6624CRSH_	211 lbs
	Upper Closed Shelf	66 1/4"	15 1/4"	39 1/2"	H6615USCSFB_	298 lbs
	"L" Unit Extension Mobile Pedestal	48" 15"	24" 21 1/2"	29 1/2" 27 1/4"	H4824EX29LH_ PEDMPPBF2446	145 lbs 85 lbs
	Mobile I edesial	10	21 1/2	21 174	T EDINI T DI 2440	00 100



TO ORDER:

Select the product number and add laminate code.

For example: H6030DKPF2FG
Product # H6030DKPF2F Laminate Code - G = Maple

Harmony product numbers are comprised of alpha and numeric characters. This number indicates product line, size, product options and laminate selection.

Laminate	Code:
----------	-------

C = Cherry F = Fog G = Maple M = Mahogany O = OakP = Pearwood

ITEM	DESCRIPTION	WIDTH	DEPTH	HEIGHT	PRODUCT NUMBER	SHIP WT
6000 SERIES, cont'd.						
	Complete Configuration	n			HE6400R_	1,295 lbs
	Configuration Consists		0.411	00 4/0"		
	Shell Credenza	66 1/4"	24"	29 1/2"	H6624CRSH_	211 lbs
	Upper Open Shelf	66 1/4"	15 1/4"	39 1/2"	H6615USOSFB_	188 lbs
	"L" Unit Extension	48" 57"	24"	29 1/2" 39 1/2"	H4824EX29RH_	145 lbs 152 lbs
	Open Upper Shelf Ext. Mobile Pedestal	57 15"	15 1/4" 21 1/2"	39 1/2 27 1/4"	H5715SERHOU_ PEDMPPBF2446	85 lbs
	Double Tower Cabinet	33 1/4"	21 1/2	27 1/4 68 1/2"	H3327TCSD2F	531 lbs
	Double Tower Cabinet	33 1/4	21	00 1/2	113327103021_	331 105
	Complete Configuration	n			HE6400L_	1,295 lbs
	Configuration Consists	s of:				
	Shell Credenza	66 1/4"	24"	29 1/2"	H6624CRSH_	211 lbs
	Upper Open Shelf	66 1/4"	15 1/4"	39 1/2"	H6615USOSFB_	188 lbs
	"L" Unit Extension	48"	24"	29 1/2"	H4824EX29LH_	145 lbs
	Open Upper Shelf Ext.	57"	15 1/4"	39 1/2"	H5715SELHOU_	152 lbs
	Mobile Pedestal	15"	21 1/2"	27 1/4"	PEDMPPBF2446	85 lbs
	Double Tower Cabinet	33 1/4"	27"	68 1/2"	H3327TC2FSD_	531 lbs
	Complete Configuratio	n			HE6500R_	1253 lbs
	Configuration Consists	s of:				
	Shell Credenza	66 1/4"	24"	29 1/2"	H6624CRSH	211 lbs
	Upper Closed Shelf	66 1/4"	15 1/4"	39 1/2"	H6615USCSFB_	298 lbs
	"L" Unit Extension	48"	24"	29 1/2"	H4824EX29RH_	145 lbs
	Mobile Pedestal	15"	21 1/2"	27 1/4"	PEDMPPBF2446	85 lbs
	Double Tower Cabinet	33 1/4"	27"	68 1/2"	H3327TCSD2F_	531 lbs
	Complete Configuration	n			HE6500L_	1253 lbs
	Configuration Consists	s of:				
	Shell Credenza	66 1/4"	24"	29 1/2"	H6624CRSH_	211 lbs
	Upper Closed Shelf	66 1/4"	15 1/4"	39 1/2"	H6615USCSFB_	298 lbs
	"L" Unit Extension	48"	24"	29 1/2"	H4824EX29LH_	145 lbs
	Mobile Pedestal	15"	21 1/2"	27 1/4"	PEDMPPBF2446	85 lbs
	Double Tower Cabinet	33 1/4"	27"	68 1/2"	H3327TC2FSD_	531 lbs



TO ORDER:

Select the product number and add laminate code.

C = Cherry F = Fog G = Maple

Laminate Code:

M = Mahogany O = OakP = Pearwood

For example: H6030DKPF2FG Product # H6030DKPF2F La

Laminate Code - G = Maple

ITEM	DESCRIPTION	WIDTH	DEPTH	HEIGHT	PRODUCT NUMBER	SHIP WT
DESKS Single Pedestal						
	Desk Single Pedestal, Left With File Drawer Lock Center Drawer	48"	30"	29 1/2"	H4830DKLPPF_	268 lbs
	* Not recommended for u Use a 72" single pedest				imited leg space.	
-	Desk Single Pedestal,Right With File Drawer Lock Center Drawer	48"	30"	29 1/2"	H4830DKRPPF_	268 lbs
<u> </u>	* Not recommended for u Use a 72" single pedest				imited leg space.	
	Desk Single Pedestal, Left With File Drawer Lock Center Drawer	60"	30"	29 1/2"	H6030DKLPPF_	305 lbs
	* Not recommended for u Use a 72" single pedest				imited leg space.	
- -	Desk Single Pedestal, Right With File Drawer Lock Center Drawer	60"	30"	29 1/2"	H6030DKRPPF_	305 lbs
<u> </u>	* Not recommended for u Use a 72" single pedest				imited leg space.	
	Desk Single Pedestal, Left With File Drawer Lock Center Drawer	72"	30"	29 1/2"	H7230DKLPPF_	342 lbs
- -	Desk Single Pedestal, Right With File Drawer Lock Center Drawer	72"	30"	29 1/2"	H7230DKRPPF_	342 lbs



TO ORDER:

Select the product number and add laminate code.

For example: H6030DKPF2FG
Product # H6030DKPF2F Laminate Code - G = Maple

Harmony product numbers are comprised of alpha and numeric characters. This number indicates product line, size, product options and laminate selection.

Laminate Code: C = Cherry F = Fog

G = Maple

M = Mahogany O = Oak

ITEM	DESCRIPTION	WIDTH	DEPTH	HEIGHT	PRODUCT NUMBER	SHIP WT
DESKS Double Pedestal						
	Desk, Double Pedestal With File Drawer Locks Center Drawer	60"	30"	29 1/2"	H6030DKPF2F_	376 lbs
	Desk, Double Pedestal With File Drawer Locks Center Drawer	66"	30"	29 1/2"	H6630DKPF2F_	400 lbs
DESKS BOW TOP Single Pedestal						
	Desk, Bow Top Single Pedestal, Left With File Drawer Lock Center Drawer	60"	36 1/4"	29 1/2"	H6036DKLPPF_	332 lbs
	* Not recommended for Use a 72" single pedes				limited leg space.	
	Desk, Bow Top Single Pedestal, Right With File Drawer Lock Center Drawer	60"	36 1/4"	29 1/2"	H6036DKRPPF_	332 lbs
	* Not recommended for Use a 72" single pedes				limited leg space.	
	Desk, Bow Top, Single Pedestal, Left With File Drawer Lock Center Drawer	72"	36 1/4"	29 1/2"	H7236DKLPPF_	374 lbs
-	Desk, Bow Top Single Pedestal, Right With File Drawer Lock Center Drawer	72"	36 1/4"	29 1/2"	H7236DKRPPF_	374 lbs.



TO ORDER:

Select the product number and add laminate code.

For example: H6030DKPF2FG
Product # H6030DKPF2F Laminate Code - G = Maple

Harmony product numbers are comprised of alpha and numeric characters. This number indicates product line, size, product options and laminate selection.

Laminate Code: C = Cherry F = Fog

G = Maple

M = Mahogany O = Oak

ITEM	DESCRIPTION	WIDTH	DEPTH	HEIGHT	PRODUCT NUMBER	SHIP WT
DESKS BOW TOP Double Pedestal						
	Desk, Bow Top, Double Pedestal With File Drawer Locks Center Drawer	60"	36 1/4"	29 1/2"	H6036DKPF2F_	403 lbs
	Desk, Bow Top Double Pedestal With File Drawer Locks Center Drawer	72"	36 1/4"	29 1/2"	H7236DKPF2F_	445 lbs
SHELL DESKS						
	Desk, Shell	60"	30"	29 1/2"	H6030DKSH_	232 lbs
	Desk, Shell	66"	30"	29 1/2"	H6630DKSH_	250 lbs
	Desk, Shell	72"	30"	29 1/2"	H7230DKSH_	269 lbs



TO ORDER:

Select the product number and add laminate code.

For example: H6030DKPF2FG
Product # H6030DKPF2F Laminate Code - G = Maple

Harmony product numbers are comprised of alpha and numeric characters. This number indicates product line, size, product options and laminate selection.

Laminate Code:

C = Cherry F = Fog G = Maple

M = Mahogany

O = OakP = Pearwood

ITEM	DESCRIPTION	WIDTH	DEPTH	HEIGHT	PRODUCT NUMBER	SHIP WT
L-UNIT EXTENSIONS						
	Extension, L-Unit Right End Support	36" 42" 48"	24" 24" 24"	29 1/2" 29 1/2" 29 1/2"	H3624EX29RH_ H4224EX29RH_ H4824EX29RH_	135 lbs 140 lbs 145 lbs
	Extension, L-Unit Left End Support	36" 42" 48"	24" 24" 24"	29 1/2" 29 1/2" 29 1/2"	H3624EX29LH_ H4224EX29LH_ H4824EX29LH_	135 lbs 140 lbs 145 lbs
	Extension, L-Unit Left End Support	66"	24"	29 1/2"	H6624EX29LH_	192 lbs
	Extension, L-Unit Right End Support	66"	24"	29 1/2"	H6624EX29RH_	192 lbs
UNIT BRIDGES	Bridge, U-Unit Desk Height	36" 42" 48"	24" 24" 24"	29 1/2" 29 1/2" 29 1/2"	H3624BR29_ H4224BR29_ H4824BR29_	140 lbs 145 lbs 152 lbs



TO ORDER:

Select the product number and add laminate code.

C = Cherry F = Fog G = Maple

Laminate Code:

M = Mahogany O = OakP = Pearwood

For example: H6030DKPF2FG
Product # H6030DKPF2F Laminate Code - G = Maple

ITEM	DESCRIPTION	WIDTH	DEPTH	HEIGHT	PRODUCT NUMBER	SHIP WT
CORNER UNITS						
42"	Corner Unit For 24" x 24" Connecting Units Keyboard Mechanism Mus	42" t Be Orderec	42" I Separately	29 1/2"	H2424CU_	252 lbs
42"	Corner Unit For 24" Left and 30" Right Connecting Units Keyboard Mechanism Mus	42" t Be Orderec	42" I Separately	29 1/2"	H2430CU_	252 lbs.
42"	Corner Unit For 30" Left and 24" Right Connecting Units Keyboard Mechanism Mus	42" t Be Ordered	42" I Separately	29 1/2"	H3024CU_	252 lbs
42"	Corner Unit For 30" Left and 30" Right Connecting Units Keyboard Mechanism Mus	42" t Be Orderec	42" I Separately	29 1/2"	H3030CU_	252 lbs
CONFERENCE ENDS	Conference End	48"	30 ⁿ	29 1/2"	H4830CEBC_	158 lbs
	Conference End	60"	30"	29 1/2"	H6030CEBC_	185 lbs



TO ORDER:

Select the product number and add laminate code.

For example: H6030DKPF2FG
Product # H6030DKPF2F Laminate Code - G = Maple

Harmony product numbers are comprised of alpha and numeric characters. This number indicates product line, size, product options and laminate selection.

Laminate Code:

C = Cherry F = Fog M = Mahogany O = OakG = Maple P = Pearwood

ITEM	DESCRIPTION	WIDTH	DEPTH	HEIGHT	PRODUCT NUMBER	SHIP WT
CONFERENCE ENDS	, cont'd.					
	Conference End, Freestanding Right Hand	72"	30"	29 1/2 "	H7230CEFS_	269 lbs
STATIONARY PEDES	TALS					
	Base Pedestal Pencil / Box / File With File Drawer Lock	16 3/4"	24"	29 1/2 "	H1724CBPF_	113 lbs
- ·	Base Pedestal Two File Drawers With File Drawer Lock	16 3/4"	24"	29 1/2 "	H1724CB2F_	112 lbs



TO ORDER:

Select the product number and add laminate code.

For example: H6030DKPF2FG
Product # H6030DKPF2F Laminate Code - G = Maple

Harmony product numbers are comprised of alpha and numeric characters. This number indicates product line, size, product options and laminate selection.

Laminate Code: C = Cherry F = Fog

G = Maple

M = Mahogany O = Oak

	This number indicates produ	101 11110, 3120,	product options	s and laminate s	ocicotion.	
ITEM	DESCRIPTION	WIDTH	DEPTH	HEIGHT	PRODUCT NUMBER	SHIP WT
CREDENZA BASE UN	ITS					
	Single Solid Door With One Adjustable Shel	16 3/4" f	24"	29 1/2"	H1724CB1D_	94 lbs
_ · _ ·	Two Box Drawers One File Drawer One Lateral File Drawer	33 1/4"	24"	29 1/2"	H3324CBMC_	187 lbs
	Two Solid Doors With One Adjustable Shel	33 1/4" f	24"	29 1/2"	H3324CB2D_	177 lbs
	Four Lateral File Drawers With File Drawer Locks	66 1/4"	24"	29 1/2"	H6624CB2L2L_	350 lbs
	Two Double Solid Doors With Adjustable Shelves	66 1/4"	24"	29 1/2"	H6624CB2D2D_	322 lbs
	Two Solid Doors With Adjustable Shelves Two Lateral Files With File Drawer Locks	66 1/4"	24"	29 1/2"	H6624CB1D2L1D_	370 lbs



TO ORDER:

Select the product number and add laminate code.

C = Cherry F = Fog G = Maple

Laminate Code:

M = Mahogany O = OakP = Pearwood

For example: H6030DKPF2FG
Product # H6030DKPF2F Laminate Code - G = Maple

ITEM	DESCRIPTION V	WIDTH	DEPTH	HEIGHT	PRODUCT NUMBER	SHIP WT
CREDENZA BASE UN	ITS, cont'd.					
	Six File Drawers (two are center laterals) All With File Drawer Locks	66 1/4"	24"	29 1/2"	H6624CB2F2L2F_	398 lbs
	Four File Drawers With Locks Two Solid Center Doors With One Adjustable Shelf	66 1/4"	24"	29 1/2"	H6624CB2F2D2F_	384 lbs
= = = = = = = = = = = = = = = = = = =	Two Pencil / Box / Files With Locks and Center Kneehole	66 1/4"	24"	29 1/2"	H6624CBPFKHPF_	286 lbs
_ · _ ·	Two File/File Drawers With Locks Center Kneehole	66 1/4"	24"	29 1/2"	H6624CB2FKH2F_	283 lbs
	Two Solid Doors With One Adjustable Shelf Center Kneehole	66 1/4"	24"	29 1/2"	H6624CB1DKH1D_	255 lbs



TO ORDER:

Select the product number and add laminate code.

G = Maple

Laminate Code:

C = Cherry F = Fog M = Mahogany O = OakP = Pearwood

For example: H6030DKPF2FG
Product # H6030DKPF2F Laminate Code - G = Maple

ITEM	DESCRIPTION	WIDTH	DEPTH	HEIGHT	PRODUCT NUMBER	SHIP WT
CREDENZA BASE UN	IITS, cont'd.					
	48" Shell Credenza	48 1/4"	24"	29 1/2"	H4824CRSH_	164 lbs
	60" Shell Credenza	60 1/4"	24"	29 1/2"	H6024CRSH_	195 lbs
	66" Shell Credenza	66 1/4"	24"	29 1/2"	H6624CRSH_	211 lbs
	72" Shell Credenza	72 1/4"	24"	29 1/2"	H7224CRSH_	227 lbs
FREESTANDING BOO	OKCASES					
	Bookcase, Freestanding Two Shelf One Adjustable Shelf	33 1/4"	16 1/4"	29 1/2"	H3316BK2S_	141 lbs
	Bookcase, Freestanding Four Shelf Three Adjustable Shelves	33 1/4"	16 1/4"	55 3/4"	H3316BK4S_	215 lbs



TO ORDER:

Select the product number and add laminate code.

Laminate Code: C = Cherry F = Fog G = Maple

M = Mahogany O = OakP = Pearwood

For example: H6030DKPF2FG
Product # H6030DKPF2F Laminate Code - G = Maple

ITEM	DESCRIPTION	WIDTH	DEPTH	HEIGHT	PRODUCT NUMBER	SHIP WT
FREESTANDING BOO	KCASES, cont'd.					
	Bookcase, Freestanding Five Shelf Four Adjustable Shelves	33 1/4"	16 1/4"	68 1/2"	H3316BK5S_	260 lbs
	Bookcase, Bow Top Freestanding Two Shelf One Adjustable Shelf	33 1/4"	19 1/4"	29 1/2"	H3319BK2S_	148 lbs
	Bookcase, Bow Top, Freestanding Four Shelf, Three Adjustable Shelves	33 1/4"	19 1/4"	55 3/4"	H3319BK4S_	223 lbs
	Bookcase, Bow Top Freestanding Five Shelf, Four Adjustable Shelves	33 1/4"	19 1/4"	68 1/2"	H3319BK5S_	267 lbs
CREDENZA UPPER S						
	Upper Open Shelf Four Shelf Three Adjustable Shelves	16 3/4"	15 1/4"	39 1/2"	H1715USOS_	100 lbs
0	Upper Single Solid Door Four Shelf Three Adjustable Shelves	16 3/4"	15 1/4"	39 1/2"	H1715USSD_	118 lbs



TO ORDER:

Select the product number and add laminate code.

Laminate Code:

C = Cherry F = Fog M = Mahogany O = OakG = Maple P = Pearwood

For example: H6030DKPF2FG Product # H6030DKPF2F La Laminate Code - G = Maple

ITEM	DESCRIPTION \	WIDTH	DEPTH	HEIGHT	PRODUCT NUMBER	SHIP WT
CREDENZA UPPER S	TORAGE UNITS, cont	t'd.				
u u	Upper Storage With Glass Door Four Shelf Three Adjustable Shelves	16 3/4"	15 1/4"	39 1/2"	H1715USGD_	117 lbs
	Upper Storage Double Open Shelf Four Shelf Three Adjustable Shelves	33 1/4"	15 1/4"	39 1/2"	H3315USOS_	165 lbs
0 0	Upper Storage Double Solid Door Four Shelf Three Adjustable Shelves	33 1/4"	15 1/4"	39 1/2"	H3315USSD_	203 lbs
	Upper Storage Bow Top Double Open Shelf Four Shelf Three Adjustable Shelves	33 1/4"	18 1/4"	39 1/2"	H3318USOS_	173 lbs
0 0	Upper Storage Bow Top Double Solid Door Four Shelf Three Adjustable Shelves	33 1/4"	18 1/4"	39 1/2"	H3318USSD_	210 lbs
	Upper Storage Bow Top Double Glass Doors Four Shelf Three Adjustable Shelves	33 1/4"	18 1/4"	39 1/2"	H3318USGD_	209 lbs



TO ORDER:

Select the product number and add laminate code.

C = Cherry F = Fog G = Maple

Laminate Code:

M = Mahogany O = OakP = Pearwood

For example: H6030DKPF2FG
Product # H6030DKPF2F Laminate Code - G = Maple

ITEM	DESCRIPTION V	VIDTH	DEPTH	HEIGHT	PRODUCT NUMBER	SHIP WT
CREDENZA UPPER S	TORAGE UNITS, con	t'd.				
	33" Upper Storage Double Glass Door Four Shelf Three Adjustable Shelves	33 1/4"	15 1/4"	39 1/2"	H3315USGD_	201 lbs
3 3	33" Upper, Bow Top Closed Shelf	33 1/4"	18 1/4"	39 1/2"	H3318USCSFB_	184 lbs
(3) (3)	33" Upper Closed Shelf	33 1/4"	15 1/4"	39 1/2"	H3315USCSFB_	177 lbs
Φ Φ	48" Upper, Closed Shelf Use With 48" Desk or Shell Credenza	48 1/4"	15 1/4"	39 1/2"	H4815USCSFB_	232 lbs
(C)	60" Upper, Closed Shelf Use With 60" Desk or Shell Credenza	60 1/4"	15 1/4"	39 1/2"	H6015USCSFB_	276 lbs
(30 OD)	66" Upper, Closed Shelf Use With 66" Shell Creden or Shell Desk	66 1/4" za	15 1/4"	39 1/2"	H6615USCSFB_	298 lbs



TO ORDER:

Select the product number and add laminate code.

Laminate Code:

C = Cherry F = Fog M = Mahogany O = OakG = Maple P = Pearwood

For example: H6030DKPF2FG Product # H6030DKPF2F La

Laminate Code - G = Maple

ITEM	DESCRIPTION	WIDTH	DEPTH	HEIGHT	PRODUCT NUMBER	SHIP WT
CREDENZA UPPER S	TORAGE UNITS, coi	nt'd.				
	66" Upper, Closed Shelf With Open Back Use With 66" Shell Crede or 66" Shell Desk	66 1/4" enza	15 1/4"	39 1/2"	H6615USCSOB_	256 lbs
a b	72" Upper, Closed Shelf, Use With 72" Desk or 72" Shell Credenza	72 1/4"	15 1/4"	39 1/2"	H7215USCSFB_	320 lbs
(D)	33" Upper, Open Shelf	33"	15 1/4"	39 1/2"	H3315USOSFB_	119 lbs
(I)	48" Upper, Open Shelf Use With 48" Desk	48"	15 1/4"	39 1/2"	H4815USOSFB_	150 lbs
(X) (D)	60" Upper, Open Shelf Use With 60" Desk	60"	15 1/4"	39 1/2"	H6015USOSFB_	176 lbs
(X) (X)	66" Upper, Open Shelf Use With 66" Credenza or Shell Desk	66"	15 1/4"	39 1/2"	H6615USOSFB_	188 lbs



TO ORDER:

Select the product number and add laminate code.

Laminate Code: C = Cherry F = Fog

M = Mahogany O = OakG = Maple P = Pearwood

For example: H6030DKPF2FG
Product # H6030DKPF2F Laminate Code - G = Maple

ITEM	DESCRIPTION W	IDTH	DEPTH	HEIGHT	PRODUCT NUMBER	SHIP WT
CREDENZA UPPER ST	TORAGE UNITS, cont'	d.				
3 3	72" Upper Open Shelf Use With 72" Shell Desk or Shell Credenza	72 1/4"	15 1/4"	39 1/2"	H7215USOSFB_	201 lbs
3 3	57" Open Shelf Left End Support Use With 24" Credenza Top With 48" Return	57"	15 1/4"	39 1/2"	H5715SELHOU_	152 lbs
(a) (b)	57" Open Shelf Right End Support Use With 24" Credenza Top With 48" Return	57"	15 1/4"	39 1/2"	H5715SERHOU_	152 lbs
Φ Φ	63" Open Shelf Left End Support Use With 30" Desk Top With 48" Return	63"	15 1/4"	39 1/2"	H6315SELHOU_	165 lbs
(X) (Z)	63" Open Shelf Right End Support Use With 30" Desk Top With 48" Return	63"	15 1/4"	39 1/2"	H6315SERHOU_	165 lbs
3	42" Upper Corner Unit For Use With Any Corner Unit	42"	42"	39 1/2"	H4141USCU_	227 lbs



TO ORDER:

Select the product number and add laminate code.

C = Cherry F = Fog G = Maple

Laminate Code:

M = Mahogany O = Oak

P = Pearwood

For example: H6030DKPF2FG
Product # H6030DKPF2F Laminate Code - G = Maple

ITEM	DESCRIPTION	WIDTH	DEPTH	HEIGHT	PRODUCT NUMBER	SHIP WT				
TRANSACTION COUN	TERS									
	60" Transaction Counter	60"	15"	15"	H6015TADT_	146 lbs				
	60" Transaction Counter Bow Top	60"	18"	15"	H6018TADT_	162 lbs				
FREESTANDING FILES										
- • -	Two-Drawer Lateral File With File Drawer Locks	33 1/4"	24"	29 1/2"	H3324LF2L_	175 lbs				
	Three-Drawer Lateral File With Central Gang Lock	e 33 1/4"	24"	43 1/4"	H3324LF3L_	257 lbs				
 	Four-Drawer Lateral File With Central Gang Lock	33 1/4"	24"	55 3/4 "	H3324LF4L_	307 lbs				
- 	Four-Drawer Vertical File With Central Gang Lock	16 3/4 "	24"	55 3/4 "	H1724VF4V_	238 lbs				



TO ORDER:

Select the product number and add laminate code.

Laminate Code: C = Cherry F = Fog

M = Mahogany O = OakG = Maple P = Pearwood

For example: H6030DKPF2FG
Product # H6030DKPF2F Laminate Code - G = Maple

ITEM	DESCRIPTION	WIDTH	DEPTH	HEIGHT	PRODUCT NUMBER	SHIP WT
TOWER CABINETS						
	Single Tower Open Shelf Cabinet Five Shelf Four Adjustable Shelves	16 3/4"	24"	68 1/2"	H1724TCOP_	223 lbs
4	Single Tower Solid Door Cabinet Five Shelf Four Adjustable Shelves Coat Rod	16 3/4"	24"	68 1/2"	H1724TCSD_	256 lbs
- -	Single Tower Open Shelf / File Cabine Three Shelf Two Adjustable Shelves Two File Drawers With File Drawer Locks	16 3/4" t	24"	68 1/2"	H1724TC2F_	271 lbs
	Double Tower Open Shelf Cabinet Ten Shelf Eight Adjustable Shelves	33 1/4"	24"	68 1/2"	H3324TCOPOP_	446 lbs
F 4	Double Tower Solid Door Cabinet Ten Shelf Eight Adjustable Shelves Two Coat Rods	33 1/4"	24"	68 1/2"	H3324TCSDSD_	512 lbs



TO ORDER:

Select the product number and add laminate code.

Laminate Code:

C = Cherry F = Fog M = Mahogany O = OakG = Maple P = Pearwood

For example: H6030DKPF2FG Product # H6030DKPF2F La

Laminate Code - G = Maple

ITEM	DESCRIPTION	WIDTH	DEPTH	HEIGHT	PRODUCT NUMBER	SHIP WT
TOWER CABINETS, c	ont'd.					
t	Double Tower Left Door Open Shelf Cabinet Ten Shelf Eight Adjustable Shelves Coat Rod	33 1/4"	24"	68 1/2"	H3324TCSDOP_	479 lbs
4	Double Tower Right Door Open Shelf Cabinet Ten Shelf Eight Adjustable Shelves Coat Rod	33 1/4 "	24"	68 1/2"	H3324TCOPSD_	479 lbs
+	Double Tower Left Door Open Shelf / File Cabinet Eight Shelf Six Adjustable Shelves Two File Drawers With File Drawer Locks Coat Rod	33 1/4"	24"	68 1/2"	H3324TCSD2F_	526 lbs
	Double Tower Right Door Open Shelf / File Cabinet Eight Shelf Six Adjustable Shelves With Two File Drawers With File Drawer Locks Coat Rod	33 1/4"	24"	68 1/2"	H3324TC2FSD_	526 lbs
TOWER CABINETS B	OW TOP					
	Double Tower, Bow Top Open Shelf Cabinet Ten Shelf Eight Adjustable Shelves	33 1/4"	27"	68 1/2"	H3327TCOPOP_	451 lbs



TO ORDER:

Select the product number and add laminate code.

Laminate Code:

C = Cherry F = Fog M = Mahogany O = OakG = Maple P = Pearwood

For example: H6030DKPF2FG
Product # H6030DKPF2F Laminate Code - G = Maple

ITEM	DESCRIPTION	WIDTH	DEPTH	HEIGHT	PRODUCT NUMBER	SHIP WT
TOWER CABINETS I	BOW TOP, cont'd					
F 4	Double Tower, Bow Top Solid Door Cabinet Ten Shelf Eight Adjustable Shelves Two Coat Rods	33 1/4"	27"	68 1/2"	H3327TCSDSD_	516 lbs
F	Double Tower, Bow Top Left Door Open Shelf Cabinet Ten Shelf Eight Adjustable Shelves Coat Rod	33 1/4"	27"	68 1/2"	H3327TCSDOP_	483 lbs
	Double Tower, Bow Top Right Door Open Shelf Ten Shelf Eight Adjustable Shelves Coat Rod	33 1/4"	27"	68 1/2"	H3327TCOPSD_	483 lbs
h	Double Tower, Bow Top Left Door Open Shelf / File Cabinet Eight Shelf Six Adjustable Shelves Two File Drawers With File Drawer Locks Coat Rod	33 1/4"	27"	68 1/2"	H3327TCSD2F_	531 lbs
	Double Tower, Bow Top Right Door Open Shelf / File Cabinet Eight Shelf Six Adjustable Shelves Two File Drawer With File Drawer Locks Coat Rod	33 1/4"	27"	68 1/2"	H3327TC2FSD_	531 lbs



TO ORDER:

Select the product number and add laminate code.

Laminate Code:

C = Cherry F = Fog M = Mahogany O = OakG = Maple P = Pearwood

For example: H6030DKPF2FG
Product # H6030DKPF2F Laminate Code - G = Maple

ITEM	DESCRIPTION	WIDTH	DEPTH	HEIGHT	PRODUCT NUMBER	SHIP WT
FILING AND STORAGE	Ē					
	Pencil / Box / File Mobile File Black Wrinkle With Gang Lock	15"	21 5/8"	24 5/8"	PEDMPPBF2446	115 lbs
	Two File Drawer Mobile File Black Wrinkle With Gang Lock	15"	21 5/8"	27 9/16"	PEDMPFF2446	120 lbs
	Mobile Supply Cabinet 2 1/2" Casters with Brakes	24"	22 1/2"	36 1/2"	HMSY292246_	200 lbs
	Mobile Audio Visual Cart 2 1/2" Casters with Brakes Accommodated Equipment 31" w 22" d 34" h Pull Out Shelf		24"	68"	HAVC332569_	175 lbs
	Mobile Refreshment Cente 2 1/2" Casters with Brakes Closed Storage with One Adjustable Shelf	r 33"	24"	55"	HRTC332454_	150 lbs



TO ORDER:

Select the product number and add laminate code.

For example: H6030DKPF2FG Product # H6030DKPF2F La

Laminate Code - G = Maple


Harmony product numbers are comprised of alpha and numeric characters. This number indicates product line, size, product options and laminate selection. Laminate Code:

C = CherryF = FogG = Maple

M = Mahogany O = OakP = Pearwood

ITEM DESCRIPTION WIDTH DEPTH HEIGHT NUMBER WT						PRODUCT	SHIP	
TEM DESCRIPTION WIDTH DELTH NEIGHT NOMBER	ITEM	DESCRIPTION	WIDTH	DEPTH	HEIGHT	NUMBER	WT	

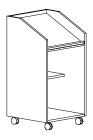
FILING AND STORAGE, cont'd



33" Mail Sorter Cabinet 27 Adjustable Mail Slots Adustable in 1 1/4" Increments Double Door Base Unit With One Adjustable Shelf

16" 69" HMSC331669 260 lbs

CONFERENCE AND BREAKROOM



Lecturn 2 1/2" Casters with Brakes Raised Lip at Bottom of Sloping Edge Bottom Shelf for Equipment or Lecture Materials

24"

23 3/4"

45 3/4"

HFHL242448_

145 lbs



Marker Board with Marker Tray 48"

HMBT480332_ 31 1/2"

35 lbs



Marker Board with Doors

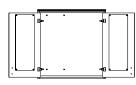
42"

4 1/2"

43"

HMBD430543_

80 lbs





TO ORDER:

Select the product number and add laminate code.

For example: H6030DKPF2FG
Product # H6030DKPF2F Laminate Code - G = Maple

Laminate Code:	
C = Cherry	M = Mahogany
F = Fog	O = Oak
G = Maple	P = Pearwood

ITEM	DESCRIPTION	WIDTH	DEPTH	HEIGHT	PRODUCT NUMBER	SHIP WT			
MOBILE COMPUTER STANDS									
	Printer Stand, Mobile	33"	24"	29 1/4"	H3324MBPS_	80 lbs			
	Workstation, Mobile	42"	30"	29 1/2"	H4230MBWS_	92 lbs			
	Office Machine Stand 2 1/2" Locking Casters Grommets for Wire Mana	21" agement	19 1/2"	30"	HMMS212239_	75 lbs			



TO ORDER:

Select the product number and add laminate code.

For example: H6030DKPF2FG
Product # H6030DKPF2F Laminate Code - G = Maple

Harmony product numbers are comprised of alpha and numeric characters. This number indicates product line, size, product options and laminate selection.

Laminate Code:

C = Cherry F = Fog

M = Mahogany O = Oak

G = Maple

ITEM	DESCRIPTION	WIDTH	DEPTH	HEIGHT	PRODUCT NUMBER	SHIP WT
CONFERENCE TABLE	S					
	Table, Conference, Rectangular	36"	72"	29 1/2"	H3672TB_	264 lbs
	Table, Conference, Rectangular	42"	96"	29 1/2"	H4296TB_	327 lbs
TABLES						
	Table, Round Conference Table, Round Conference Table, Round Conference	42"	36" 42" 48"	29 1/2" 29 1/2" 29 1/2"	H36RDTB_ H42RDTB_ H48RDTB_	129 lbs 141 lbs 154 lbs
	Table End, Conference, Half Round Can be ganged with rectar	36" ngular confe	36" rence tables.	29 1/2"	H36RTTE_	79 lbs
	Table End, Conference, Half Round Can be ganged with rectar	42" ngular confe	42" rence tables.	29 1/2"	H42RTTE_	89 lbs
	Table, Square	28"	28"	23"	H2828OT_	114 lbs
	Table, Square	34"	34"	20 1/4"	H3434OT_	137 lbs



TO ORDER:

Select the product number and add laminate code.

For example: H6030DKPF2FG Product # H6030DKPF2F La

Laminate Code - G = Maple

Harmony product numbers are comprised of alpha and numeric characters. This number indicates product line, size, product options and laminate selection. Laminate Code:

G = Maple

C= Cherry F = Fog

M = Mahogany O = OakP = Pearwood

				PRODUCT	SHIP
DESCRIPTION	WIDTH	DEPTH	HEIGHT	NIIMBER	WT

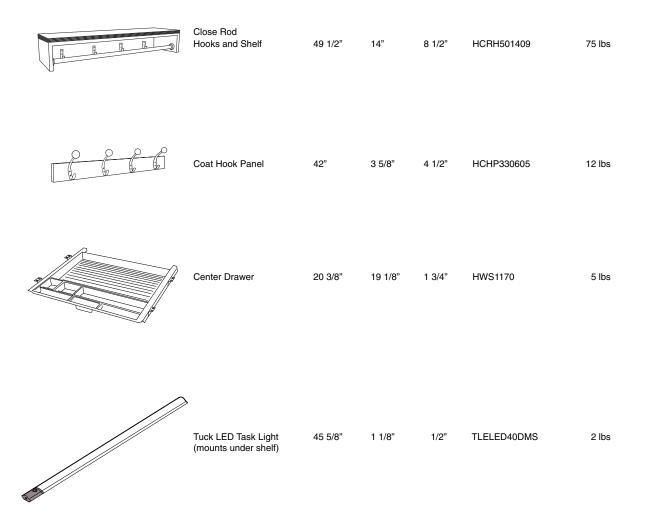
ACCESSORIES

Ask your Local OFG Sales Representative to see the entire new ergonomic accessory offering.

All of our OFG ergonomic accessories are products OFG manufactures in partnership with Humanscale.

- Keyboards / 5G / 6G
- Flat Screen Monitor Arms / M2 / M8
- Desk Lighting / 790 LED Lamp
- Access Rails Options

To locate your local OFG Sales Representative go on line to www.unicor.gov/OFGSalesReps.aspx





TO ORDER:

Select the product number and add laminate code.

For example: H6030DKPF2FG

Product # H6030DKPF2F Laminate Code - G = Maple

Harmony product numbers are comprised of alpha and numeric characters. This number indicates product line, size, product options and laminate selection.

				PRODUCT	SHIP
DESCRIPTION	WIDTH	DEPTH	HEIGHT	NUMBER	WT

ACCESSORIES

ITEM

Ask your Local OFG Sales Representative to see the entire new ergonomic accessory offering.

All of our OFG ergonomic accessories are products OFG manufactures in partnership with Humanscale.

- Keyboards
- Flat Screen Monitor Arms
- · Desk Lighting
- · Access Rails Options

To locate your local OFG Sales Representative go on line to unicor.gov/ofgsales



Can, Waste

12 1/2"

12 1/2"

16 1/4"

H1212WC_

34 lbs

Laminate Code:

M = Mahogany

P = Pearwood

O = Oak

C = Cherry

G = Maple

F = Fog



Clock

9 1/4"

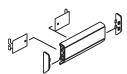
" 2

15 1/4"

H1010CK_

7 lbs

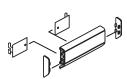
PAPER MANAGEMENT



Work Bar Black Only 33"

"

3 lbs

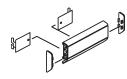


Work Bar Black Only 48"

HWB48B

HWB33B

4 lbs

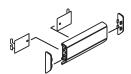


Work Bar Black Only 60"

1"

HWB60B

5 lbs



Work Bar Black Only 66"

1"

4"

HWB66B

6 lbs



TO ORDER:

Select the product number and add laminate code.

For example: H6030DKPF2FG Product # H6030DKPF2F Lat

Laminate Code - G = Maple

Harmony product numbers are comprised of alpha and numeric characters. This number indicates product line, size, product options and laminate selection.

Laminate Code: C = Cherry F = Fog

G = Maple

M = Mahogany O = Oak P = Pearwood

ITEM	DESCRIPTION	WIDTH	DEPTH	HEIGHT	PRODUCT NUMBER	SHIP WT	
PAPER MANAGEMENT, cont'd.							
	Work Bar Black Only	72"	1"	4"	HWB72B	6 lbs	
D. D	Paper Tray, Letter Size Per Pair Black Only	13"	9"	3"	WSPT11B	4 lbs	
	Paper Tray, Legal Size Per Pair Black Only	15 1/2"	9"	3"	WSPT14B	5 lbs	
	Binder Bin Black Only	5"	12 1/4"	9 1/2"	WSBBB	2 lbs	
	Slanted Storage Black Only	10 1/2"	12 1/2"	7 3/4"	WSSSB	2 lbs	





Working together to make a difference!

UNICOR 320 First Street N.W. Building 400 Washington, D.C. 20534 800.827.3168 unicor.gov/ofg | unicor.gov/ofgsales





